

Gas Discharge Tube Standard Two Electrode Series

Overvoltage Protection Device

Raychem Circuit Protection Products

PRODUCT: GTCx28-xxxx-P05

DOCUMENT: SCD 25819

REV LETTER: D REV DATE: JULY 7, 2008

PAGE NO.: 1 OF 5

Specification Status: Released

GENERAL DESCRIPTION

BENEFITS

- Helps provide overvoltage fault protection against high energy surges
- Suitable for sensitive equipment due to excellent impulse sparkover response
- · Suitable for high-frequency applications
- Highly reliable performance

FEATURES

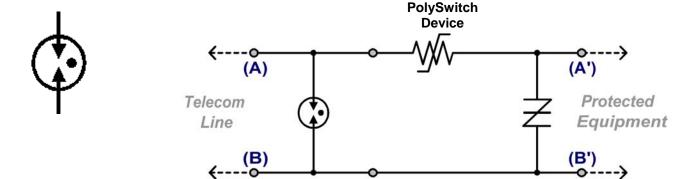
- Crowbar device with low arc-voltage
- · Low capacitance and insertion loss
- High accuracy spark-over voltages for high precision designs
- Tested per ITU K.12 recommendations
- Non-radioactive materials

APPLICATIONS

- Telecommunications:
 - MDF modules, xDSL equipment, RF system protection
- Industrial Electronics and Commercial Electronics, such as
 - Power Supplies, Surge Protectors, Alarm systems

SYMBOL APPLICATION SCHEMATIC

TYPICAL



SiBar Device



Gas Discharge Tube Standard Two Electrode Series

Overvoltage Protection Device

Raychem Circuit Protection Products

PRODUCT: GTCx28-xxxx-P05

DOCUMENT: SCD 25819

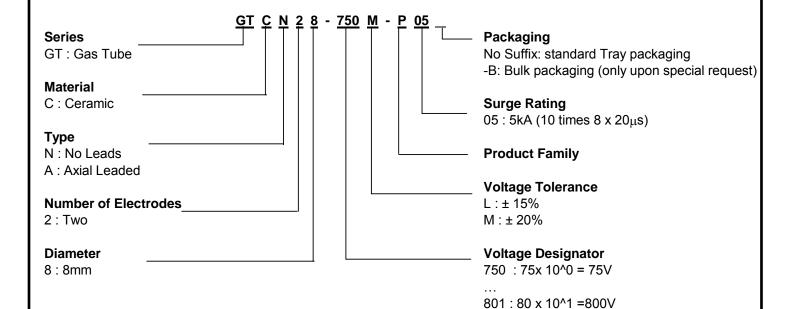
REV LETTER: D

REV DATE: JULY 7, 2008

PAGE NO.: 2 OF 5

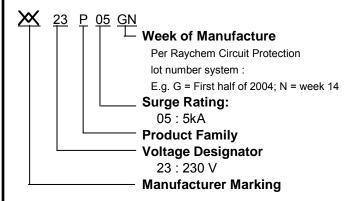
PART NUMBERING

EXAMPLE:



DEVICE MARKING

EXAMPLE: GTCA28-231L-P05:





Gas Discharge Tube Standard Two Electrode Series

Overvoltage Protection Device

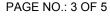
Raychem Circuit Protection Products

PRODUCT: GTCx28-xxxx-P05

DOCUMENT: SCD 25819

REV LETTER: D

REV DATE: JULY 7, 2008



GENERAL CHARACTERISTICS

No Radioactive Material

Storage temperature: -40°C ... +90°C

Operating temperature: -40°C ... + 90°C

Body: Nickel Plated

Leads: Tin Plated

UL 497B Pending

MATERIALS INFORMATION

RoHS Compliant

ELV Compliant

Directive 2002/95/EC Compliant Directive 2000/53/EC Compliant



	DC Sparkover Voltage	Impulse S Volt		Insulation Resistance	Capacitance	DC Holdover Voltage	Impulse Life		Discharge : 8/20 µs	AC Dis Current	
Part Number	@ 100V/s	@ 100V/µs	@ 1kV/µs	@ 100V	@ 1MHz	Per ITUK.12	10/1000 μs, 500A	Single Hit	Repeat 10 times (5 times each polarity)	Single Hit, 9 Cycles	Repeat (1s interval)
GTCN28-750M-P05 GTCA28-750M-P05	75V ± 20%	≤ 500V	≤ 700V	≥ 10,000MΩ ¹	≤ 1.0pF	≤ 52V	300 times	10kA	5kA	65A	10A, 5 times
GTCN28-900M-P05 GTCA28-900M-P05	90V ± 20%	≤ 500V	≤ 700V	$\geq 10,000 \text{M}\Omega^1$	≤ 1.0pF	≤ 52V	300 times	10kA	5kA	65A	10A, 5 times
GTCN28-151M-P05 GTCA28-151M-P05	150V ± 20%	≤ 500V	≤ 700V	$\geq 10,000 \text{M}\Omega^1$	≤ 1.0pF	≤ 80V	300 times	10kA	5kA	65A	10A, 5 times
GTCN28-231L-P05 GTCA28-231L-P05	230V ± 15%	≤ 600V	≤ 750V	≥ 10,000MΩ	≤ 1.0pF	≤ 135V	300 times	10kA	5kA	65A	10A, 5 times
GTCN28-251L-P05 GTCA28-251L-P05	250V ± 15%	≤ 600V	≤ 800V	≥ 10,000MΩ	≤ 1.0pF	≤ 135V	300 times	10kA	5kA	65A	10A, 10times
GTCN28-301L-P05 GTCA28-301L-P05	300V ± 15%	≤ 700V	≤ 850V	≥ 10,000MΩ	≤ 1.0pF	≤ 150V	300 times	10kA	5kA	65A	10A, 10times
GTCN28-351L-P05 GTCA28-351L-P05	350V ± 15%	≤ 700V	≤ 850V	≥ 10,000MΩ	≤ 1.0pF	≤ 150V	300 times	10kA	5kA	65A	10A, 10times
GTCN28-401L-P05 GTCA28-401L-P05	400V ± 15%	≤ 700V	≤ 850V	≥ 10,000MΩ	≤ 1.0pF	≤ 150V	300 times	10kA	5kA	65A	10A, 10times
GTCN28-471L-P05 GTCA28-471L-P05	470V ± 15%	≤ 700V	≤ 850V	$\geq 10,000 \text{M}\Omega^2$	≤ 1.0pF	≤ 150V	300 times	10kA	5kA	65A	10A, 10times
GTCN28-601L-P05 GTCA28-601L-P05	600V ± 15%	≤ 800V	≤ 1,000V	$\geq 10,000 \text{M}\Omega^2$	≤ 1.0pF	≤ 150V	300 times	10kA	5kA	65A	10A, 10times
GTCN28-801L-P05 GTCA28-801L-P05	800V ± 15%	≤ 1,000V	≤ 1,200V	≥ 10,000MΩ ²	≤ 1.0pF	≤ 150V	300 times	10kA	5kA	65A	10A, 10times

Note 1. Insulation Resistance at 50 V_{DC}.

Note 2. Insulation Resistance at 250 V_{DC} .





Gas Discharge Tube Standard Two Electrode Series

Overvoltage Protection Device

Raychem Circuit Protection Products

PRODUCT: GTCx28-xxxx-P05

DOCUMENT: SCD 25819

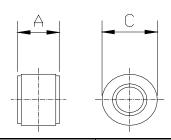
REV LETTER: D

REV DATE: JULY 7, 2008

PAGE NO.: 4 OF 5

DIMENSIONS

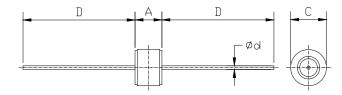
No Leads (GTCN28-xxxx-P05)



	A	A	С			
	MIN	MAX	MIN	MAX		
mm:	5.7	6.3	7.7	8.3		
in*:	0.22	0.25	0.30	0.33		

*Rounded off approximation

Axial Leads (GTCA28-xxxx-P05)



	Α		С			Ød	
	MIN	MAX	MIN	MAX	MIN	MAX	NOM
mm:	5.7	6.3	7.7	8.3	28.0	32.0	8.0
in*:	0.22	0.25	0.30	0.33	1.10	1.26	0.03

* Rounded off approximation



Gas Discharge Tube Standard Two Electrode Series

Overvoltage Protection Device

Raychem Circuit Protection Products

PRODUCT: GTCx28-xxxx-P05

DOCUMENT: SCD 25819

REV LETTER: D

REV DATE: JULY 7, 2008

PAGE NO.: 5 OF 5

PACKAGING

Packaging	Bulk* (vacuum bags)	Tray	Standard Box	
Quantity	200	100	1,000**	

* Standard packaging is in trays.

Bulk packaging is only available upon request.

** 5 bags or 10 trays

Information furnished is believed to be accurate and reliable. However, users should independently evaluate the suitability of each product for their applications. Tyco Electronics Corporation assumes no responsibility for the use of its product or for any infringement of patents or other rights of third parties resulting from the use of its product. No license is granted by implication or otherwise under any patent or proprietary right of Tyco Electronics except the right to use such product for the purpose for which it is sold. Tyco Electronics reserves the right to change or update, without notice, any information contained in this publication; to change, without notice, the design, construction, processing, or specification of any product; and to discontinue or limit production or distribution of any product. This publication supersedes and replaces all information previously supplied. Without expressed or written consent by an officer of Tyco Electronics, Tyco Electronics does not authorize the use of any of its products as components in nuclear facility applications, aerospace, or in critical life support devices or systems. Tyco Electronics' only obligations are those in the Tyco Electronics Standard Terms and Conditions of Sale and in no case will Tyco Electronics be liable for any incidental, indirect, or consequential damages arising from the sale, resale, use, or misuse of its products.