

PDM: Rev:C

STATUS: Released

Printed: Dec 18, 2007

Α

В

 \subset

D

CAT. NO. & DIMENSIONS

А

NO. OF		DII	MENSIC	NS (NO	DTE2)
CONTACTS (n)	CAT. NO.	A ± 0.2	B ± 0.2	(± 0.1	D ± 0.1
4	SFV4R-1/2STLF	7.5	5.9	1.5	2.7
5	SFV5R-1/2STLF	8.0	6.4	2.0	3.2
6	SFV6R-1/2STLF	8.5	6.9	2.5	3.7
7	SFV7R-1/2STLF	9.0	7.4	3.0	4.2
8	SFV8R-1/2STLF	9.5	7.9	3.5	4.7
9	SFV9R-1/2STLF	10.0	8.4	4.0	5.2
10	SFV10R-1/2STLF	10.5	8.9	4.5	5.7
11	SFV11R-1/2STLF	11.0	9.4	5.0	6.2
12	SFV12R-1/2STLF	11.5	9.9	5.5	6.7
13	SFV13R-1/2STLF	12.0	10.4	6.0	7.2
14	SFV14R-1/2STLF	12.5	10.9	6.5	7.7
15	SFV15R-1/2STLF	13.0	11.4	7.0	8.2
16	SFV16R-1/2STLF	13.5	11.9	7.5	8.7
17	SFV17R-1/2STLF	14.0	12.4	8.0	9.2
18	SFV18R-1/2STLF	14.5	12.9	8.5	9.7
19	SFV19R-1/2STLF	15.0	13.4	9.0	10.2
20	SFV20R-1/2STLF	15.5	13.9	9.5	10.7
21	SFV21R-1/2STLF	16.0	14.4	10.0	11.2
22	SFV22R-1/2STLF	16.5	14.9	10.5	11.7
23	SFV23R-1/2STLF	17.0	15.4	11.0	12.2
24	SFV24R-1/2STLF	17.5	15.9	11.5	12.7
25	SFV25R-1/2STLF	18.0	16.4	12.0	13.2
26	SFV26R-1/2STLF	18.5	16.9	12.5	13.7
27	SFV27R-1/2STLF	19.0	17.4	13.0	14.2
28	SFV28R-1/2STLF	19.5	17.9	13.5	14.7
29	SFV29R-1/2STLF	20.0	18.4	14.0	15.2
30	SFV30R-1/2STLF	20.5	18.9	14.5	15.7
31	SFV31R-1/2ST_LF	21.0	19.4	15.0	16.2
32	SFV32R-1/2STLF	21.5	19.9	15.5	16.7
33	SFV33R-1/2ST_LF	22.0	20.4	16.0	17.2
34	SFV34R-1/2STLF	22.5	20.9	16.5	17.7
35	SFV35R-1/2STLF	23.0	21.4	17.0	18.2

CAT. NO. SFV (n) R - 1 ST __ LF SERIES NAME NO. OF CONTACTS -RIGHT ANGLE TYPE -FOR FPC/FFC, CONTACT-**DIRECTION** 1. LOWER CONTACT TYPE 2. UPPER CONTACT TYPE FOR AUTOMATIC MOUNTING -(SMT) PACKAGE STYLE LEAD FREE

NOTES

- 1. THIS PRODUCT IS THE CONNECTOR USED FOR FPC AND COPES WITH AUTOMATIC MOUNTING (SMT).
- 2. SEE PART DRAWINGS FOR DIMENSIONS A-D.

L												
mat	til. cod	de		surfo	ice /	tolerand	ce	projec	tion	product family	58EF	
				ISO 13	102 🗸	ISO 406 ISO 1	1101	ф.	1		JOEI	
ltr	ecn no	dr	date	talerance	s unless o	therwise specifi	ied	Ψ^{-1}	J	title		
Α	J04-0462	H.T	'04/12/17	analoc						CAT. NO. TABL	_E FOR 0.5 m	m_
В	J05-0227	H.T	'05/4/14	angles	linear					CONTACT SPAC		1
C	C J06-0372 H.T '06/9/7						scale	χ	(Cat. No. : SFV	/R-1/2STI	_⊢)	
				dr	4-186	6974 9/11	òb			dwg no	sheet 1 of 1	size
				engr	4.75	Euta 6/9/	oh.	FC		ISA	96144	\ \ .
				chr	R. Shi	ruji 9/8/	186				70111	<i>[-</i> 44]
				appd	S. Olanda	~ 9/11/	66	6		type Product Ci	ustomer Drav	ving
she	et re	vision	С								R	ev.
ind	ex s	neet	1									C
SC-S form:		SA96145	5, 96146	, 96147, 9	6148, 90	6149, 92456	5, 92	457				2

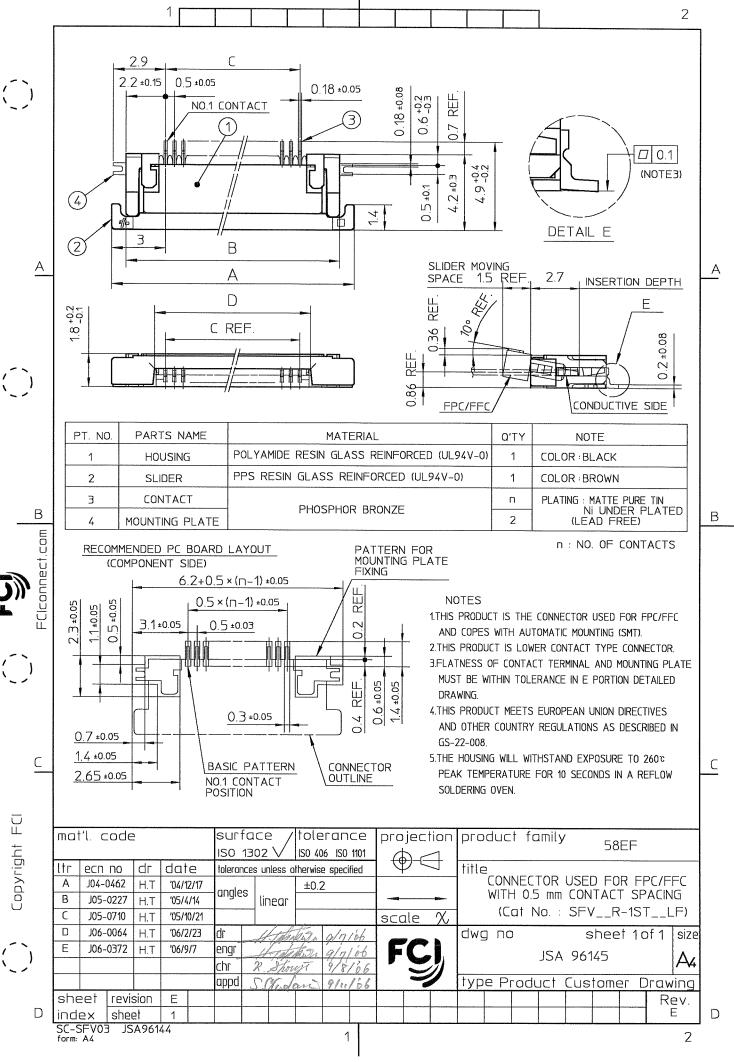
PDM: Rev:C

STATUS: Released

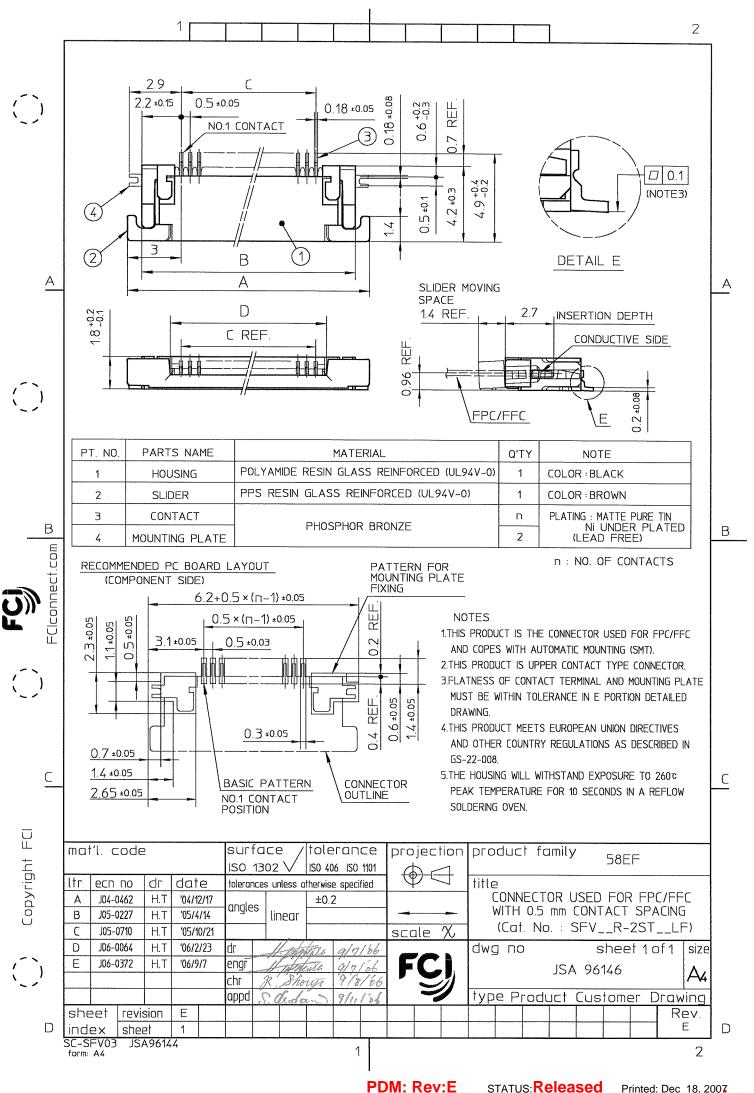
Printed: Dec 18, 2007

 \subset

D



PDM: Rev:E STATUS: Released Printed: Dec 18, 2007



STATUS: Released Printed: Dec 18, 2007

Α

В

 \subset

D

CAT. NO. & DIMENSIONS

NO. OF		DIMEN	SIONS (NO)TF3)
CONTACTS (n)	CAT. NO,	F ± 5	G ± 0.3	H ± 0.1
4	SFV4R-1/2STE1LF	20.4	16	
5	SFV5R-1/2STE1LF	20.4	16	
6	SFV6R-1/2STE1LF	20.4	16	
7	SFV7R-1/2STE1LF	28.4	24	
8	SFV8R-1/2STE1LF	28.4	24	
9	SFV9R-1/2STE1LF	28.4	24	
10	SFV10R-1/2STE1LF	28.4	24	
11	SFV11R-1/2STE1LF	28.4	24	
12	SFV12R-1/2STE1LF	28.4	24	
13	SFV13R-1/2STE1LF	28.4	24	
14	SFV14R-1/2STE1LF	28.4	24	
15	SFV15R-1/2STE1LF	28.4	24	
16	SFV16R-1/2STE1LF	28.4	24	
17	SFV17R-1/2STE1LF	28.4	24	
18	SFV18R-1/2STE1LF	28.4	24	
19	SFV19R-1/2STE1LF	28.4	24	
20	SFV20R-1/2STE1LF	28.4	24	-
21	SFV21R-1/2STE1LF	28.4	24	
22	SFV22R-1/2STE1LF	28.4	24	
23	SFV23R-1/2STE1LF	36.4	32	28.4
24	SFV24R-1/2STE1LF	36.4	32	28.4
25	SFV25R-1/2STE1LF	36.4	32	28.4
26	SFV26R-1/2STE1LF	36.4	32	28.4
27	SFV27R-1/2STE1LF	36.4	32	28.4
28	SFV28R-1/2STE1LF	36.4	32	28.4
29	SFV29R-1/2STE1LF	36.4	32	28.4
30	SFV30R-1/2STE1LF	36.4	32	28.4
31	SFV31R-1/2STE1LF	48.4	44	40.4
32	SFV32R-1/2STE1LF	48.4	44	40.4
33	SFV33R-1/2STE1LF	48.4	44	40.4
34	SFV34R-1/2STE1LF	48.4	44	40.4
35	SFV35R-1/2STE1LF	48.4	44	40.4

CAT. NO. SFV (n) R - 1 ST E1 LF SERIES NAME NO. OF CONTACTS -RIGHT ANGLE TYPE -FOR FPC/FFC, CONTACT-**DIRECTION** 1. LOWER CONTACT TYPE 2. UPPER CONTACT TYPE FOR AUTOMATIC MOUNTING (SMT) TAPE PACKAGING LEAD FREE

NOTES

- 1. THIS PRODUCT IS THE CONNECTOR USED FOR FPC/FFC AND COPES WITH AUTOMATIC MOUNTING (SMT).
- 2. THIS CATALOG NO. INDICATES PLASTIC TAPE PACKAGED CONNECTOR.
- 3. SEE PART DRAWINGS FOR DIMENSIONS F~H.

mat	t'l. code	2		surfc	ice /	tolera	ınce	projecti	ОΠ	product family	58FF	
				ISO 13	02 🗸	ISO 406 I	SO 1101		1		J0L1	-
ltr	ecn no	dг	date	tolerance	s unless o	therwise sp	ecified		1	title		
Α	J04-0462	H.T	'04/12/17	analoo						CAT. NO. TABLE FOR P	LASTIC TAPE PACK	(AGED
В	J05-0227	H.T	'05/4/14	angles	linear	·			1 200	0.5 mm CONTACT SF		1
С	J06-0372	H.T	'06/9/7		1 .	,		scale 2	ζ	(Cat. No. : SF	$V_{-}R-1/2STE1$	LF)
				dr	f-tabi	tula 91	7/66			dwg no	sheet 1 of 1	size
				engr	A Table	Cale 91	19/06	FC		JSA 9	6147	Ι.
				chr /	R. Sho	egt 91	8/06]		A4
				appd	9.0€-6/e	2 mm 91	11/06			type Product Co	ustomer Dra	wing
she	eet revi	sion	С								F	lev.
ind	ex she	et	1									C
SC-S form:		A9614	44				1					2

PDM: Rev:C

STATUS: Released

Printed: Dec 18, 2007

Α

 \subset

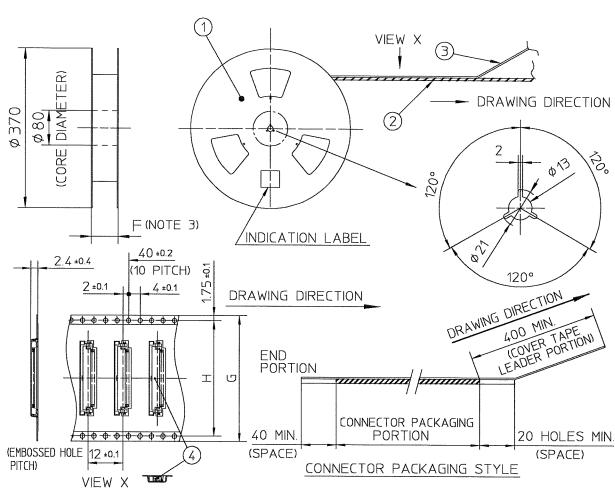
D



В

 C

D



PT. NO.	PARTS NAME	CAT. NO.	MATERIAL	Q'TY	NOTE
1	REEL		CARDBOARD	1	COLOR : WHITE
2	PLASTIC (EMBOSS) TAPE		A-PET		COLOR: TRANSPARENCY
3	COVER		POLYESTER		COLOR: TRANSPARENCY
4	CONNECTOR	SFV_R-1ST_LF	SEE ATTACHED DWG.	3000	LOWER CONTACT TYPE

NOTES

- 1. THIS IS PLASTIC TAPE PACKAGED CONNECTOR USED FOR FPC AND COPES WITH AUTOMATIC MOUNTING (SMT).
- 2. SEE JIS C 0806 (PACKING OF ELECTRONIC COMPONENTS ON CONTINUOUS TAPES (SURFACE MOUNTING DEVICES)) FOR SHAPE AND DIMENSIONS OF PLASTIC (EMBOSS) TAPE AND REEL.
- 3. F DIMENSION IS PORTION OF THE CORE.

mat	i'l. code	_		sur.		. /		eran		рго	ject	ion	pro	duc	t fo	amily	ly 58EF				
				IS0	130	12 V	ISO 40	6 ISO	1101) (7									
ltr	ecn no	dг	date	tolerar	nces	unless o	therwis	e speci	fied	7	クーニ	J	title	<u> </u>						_	
Α	J04-0462	H.T	'04/12/17	apala		±5							<u>ا</u> ۔ .				PE F				
В	J05-0227	H.T	'05/4/14	angle	:5	linear						-					SPA SFV_				
C	J06-0372	H.T	'06/9/7	±5°	2					SCC	ıle	χ		(Cui	. INC	ت ،	oı v		I) IL	_ .	'
				dr		H-Taka	tallo	9/7	166				dwg)		S	hee	t 1c	of 1	size
				engr	- Constitution of the Cons	4-75b4	ew to	9/7	100	F	C					ISA	961	48			
				chr	2	Sh	nije	9/8	106			7				30, (, , ,				A4
				appd	5	Olda	has	9/11	166				typ	e P	rodi	JCT	Cus	tome	er D)raw	ing
she	et revi	sion	С																	Re	⊇V.
ind	ex she	et	1																	(-
SC-S		A 9 6 1 4	4			10		1													2

PDM: Rev:C

STATUS: Released

Printed: Dec 18, 2007

 C

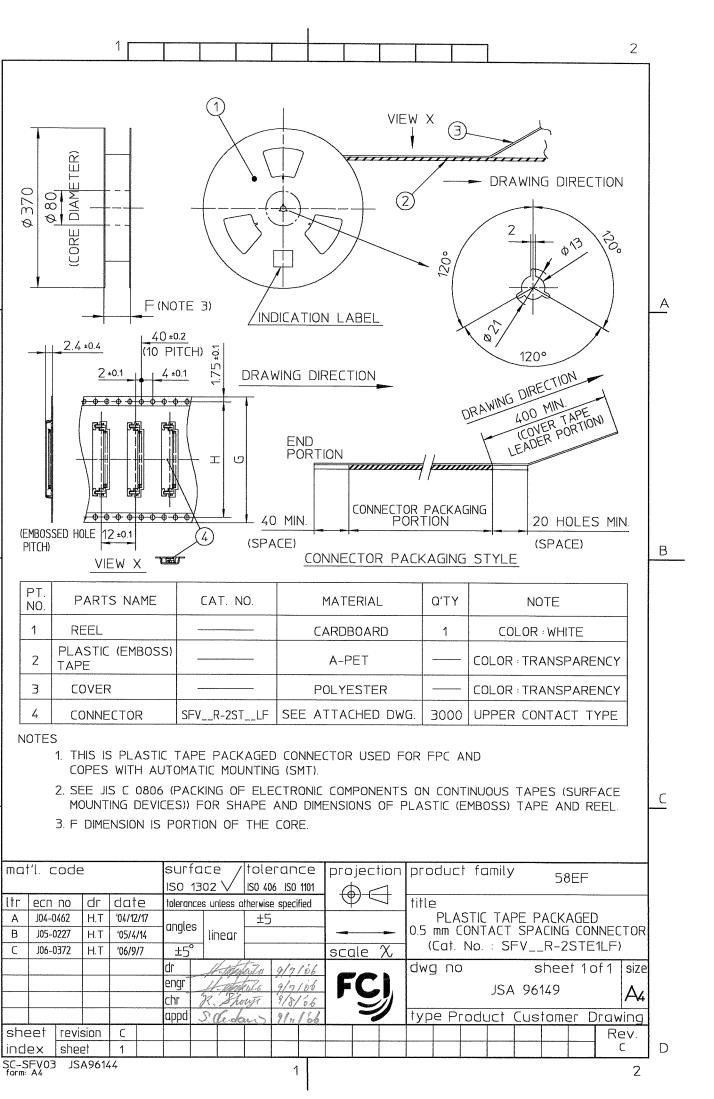
(_)

Α

В

() Copyright FCI

 \Box



Α

В

 \subset

PDM: Rev:C

STATUS: Released

Printed: Dec 18, 2007

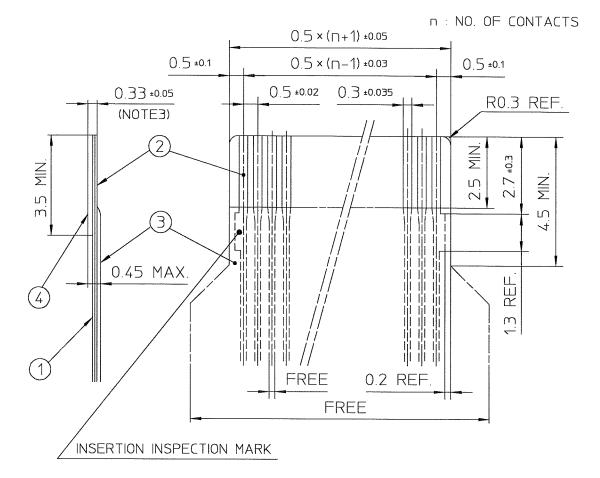


В

C

D





PT. NO.	PARTS NAME	MATERIAL	THICKNESS(µm)
1	BASE FILM	POLYIMIDE OR POLYESTER OR EQUAL	25
2	CONDUCTOR	COPPER FOIL(PLATING : SOLDER 14M MIN.)	35
3	OVERLAY	POLYIMIDE OR POLYESTER OR EQUAL	Programma .
4	SUPPORTING TAPE	POLYESTER OR POLYIMIDE OR EQUAL	188

NOTES

- 1. NO BURR AT EACH PORTION.
- 2. NO PEELING IN COMMON USE.
- 3. TOTAL THICKNESS LIMIT OF EACH MATERIAL (INCLUDING ADHESIVE AGENT) IS SPECIFIED.

mat	til. code	2		surfa	ice /	toler	ance	project	ion	product	family	, 58	BEF		
<u></u>				ISO 13	02 🗸	ISO 406	ISO 1101		1			ىر) <u></u>		
ltr	ecn no	dг	date	talerance	s unless o	therwise s	pecified	$ \Psi $	7	title					
1		M.H	'94/12/8	analoc						RE(OMME	NDED (CABLE	=	
AA	J03-0196	H.T	'03/5/1	angles	linear				-	(Cat. N	Jn - SI	EV R	_1/25	т 1	
AB	J06-0372	H.T	'06/9/7					scale	χ	(Cui. i	v O O,	V / \	1125	'/	
				dr	-4-18 ki	1 Du 9	19166		,	dwg no		she	eet 1	of 1	size
				engr	4-10-11	1624 9	17/06	FC			JSA	92456	>		A4
					R. Sh		18/04			+ D	l L	C 1 .		<u> </u>	
			L	appd	C. awalar	12 9	11106	•		type Pro	pauci	CUSTO	mer i	Jraw	ing
she	et revi	sion	AB											Re	⊇V.
ind	ex she	et	1											A	3
SC-S form:	FV01 JSA	9245	50				1								2

PDM: Rev:AB

STATUS: Released

Printed: Dec 18, 2007

() Copyright FCI

 \subset

()

Α

В

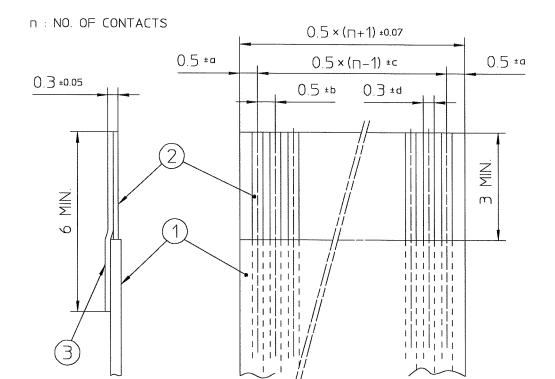
D

В

C

D

RECOMMENDED CABLE (FFC)



KIND OF	DIM	1ENSIONAL	TOLERANO	E
(NOTE3)	а	Ь	C	Ь
1	±0.07	±0.04	±0.05	±0.02
2	±0.1	±0.03	±0.03	±0.025

PT. NO.	PARTS NAME	MATERIAL	NOTE
1	INSULATOR	FLAME RESISTING POLYESTER OR EQUAL	
2	CONDUCTOR	COPPER FOIL:THICKNESS 35 OR 50 µm	PLATING:TIN OR SOLDER 14m MIN.
3	SUPPORTING TAPE	FLAME RESISTING POLYESTER OR EQUAL	

NOTES

- 1. NO BURR AT EACH PORTION.
- 2. NO PEELING IN COMMON USE.
- 3. EITHER KIND1 OR KIND2 OF FFC CAN ACCEPT DIMENSIONAL TOLERANCE a,b,c AND d.

mat	ľl. c	ode	7		surface /tolera						ce	рго	ject	ion	pro	duc	t fo	ımily	,		_		
						ISO 1	302	\vee	ISO 40	06 ISO	1101	4		1						58EF	-		
ltr	ecn	ΠO	dr	dat	e	toleran	es u	nless o	therwis	e speci	fied	4		7	title	ā							
1			S.I	'93/	9/9	analo	gles									RE	ECO	MMEI	NDE) CA	ABLE	=	
2			M.H	'94/	12/8	ungte	gles linear								(Cat	Νn	: 5	FV_	R-1	1/25	T)	
AA	J03-	0196	H.T	'03/	5/1							sco	ıle	χ								''	
AB	J06-	0372	H.T	'06/	9/7	dr	Antonia 11/27					4000			dwg no sheet 1							of 1	size
AC	J06-	0499	H.T	′06/	11/27	engr	L	zaktok	with	11/2	7/01		C	JSA 92457							١, ,		
						chr	R	Shor	Je	11/29	166							,,,		727			A 4
						appd	S.1	veda	ms	11/28	7/06		6		†ур	e Pi	odu	JCt	Cus	tom	er [Draw	ing
she	eet	revis	sion	AC																		Re	⊇V.
index sheet 1																	Αſ						
SC-SFV01 JSA92450 form: A4					1													2					

PDM: Rev:AC

STATUS: Released

Printed: Dec 18, 2007

 $\Sigma_{\!\!\!\!/}$

В

()

Α

()

 \subseteq

D

Copyright FCI