

Built-in 32.768 kHz-DTCXO, High Stability SERIAL-INTERFACE REAL TIME CLOCK MODULE

RX - 4801 SA/JE

•Built in frequency adjusted 32.768 kHz crystal unit and DTCXO.

•Interface Type : 4-wire serial interface

•Interface voltage range : 1.6 V to 5.5 V •Temp.compensated voltage range: 2.2 V to 5.5 V •Wide Timekeeper voltage range : 1.6 V to 5.5 V

•32.768 kHz frequency output function: C-MOS output With Control Pin

•The various functions include full calendar, alarm, timer.



Product Number (Please contact us) RX-4801SA: X1B000021xxxx00 RX-4801JE: X1B000041xxxx00





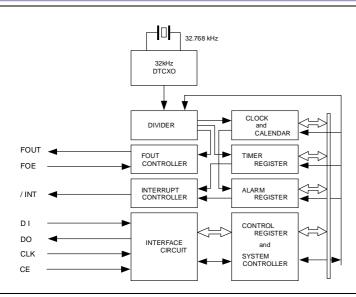
Actual size

RX-4801SA





Block diagram



Overview

- High Stability
- •UA \pm 1.9 x 10⁻⁶ / 0 °C to +40 °C
 - (Equivalent to 5 seconds of month deviation) $\pm 3.4 \times 10^{-6}$ / -40 °C to +85 °C
 - $\pm 3.4 \times 10^{-6}$
 - (Equivalent to 9 seconds of month deviation)

 - ± 3.8 x 10⁻⁶ / 0 °C to +50 °C
 - (Equivalent to 10 seconds of month deviation) $\pm 5.0 \times 10^{-6}$ / $-40 \,^{\circ}\text{C}$ to $+85 \,^{\circ}\text{C}$

 - (Equivalent to 13 seconds of month deviation)
- 32.768 kHz frequency output function
- FOUT pin output (C-MOS output), CL=30 pF
- Output selectable
 - < 32.768 kHz. 1024 Hz. 1 Hz >
- . The various interrupt
 - Timer Function can be set up between 1/4096 second and 255 minutes.
- Alarm Function can be set to day of week. day, hour, or minute.

*It is possible to use it by the terminal connection as 32.768 kHz-DTCXO.

Pin Function

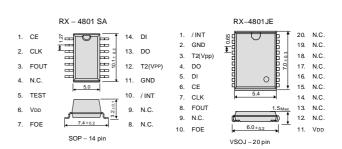
■ Electrical Characteristics

Current consumption (2)

O'mari Nama	1./0	Foregra
Signal Name	1/0	Function
/ INT	Output	The open drain output for interrupt.
GND	-	Connected to a ground
T2(VPP)	-	* Use by the manufacture for testing.
		(Do not connect externally.)
DO	Output	The data output pin for serial data transfer.
DI	input	The data input pin for serial data transfer.
CE	input	The chip enable input pin.
CLK	input	The shift clock input pin for serial data transfer.
FOUT	Output	The pin outputs the reference clock signal. (CMOS output)
FOE	input	The input pin for the FOUT output control.
VDD	-	Connected to a positive power supply

Terminal connection / External dimensions

(Unit:mm)



Metal may be exposed on the top or bottom of this product. This will not affect any quality, reliability or electrical spec

Specifications (characteristics)

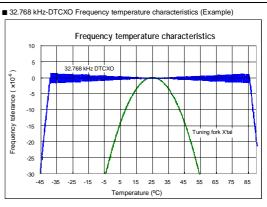
Item Symbol Тур. Unit Interface voltage VDD Interface voltage 3.0 Temp. compensated ٧ Temp. compensated voltage Voltage Clock voltage Vclk 3.0 Operating temperature TOPE +25 ٥С Ta = $0 \, ^{\circ}\text{C}$ to +40 $^{\circ}\text{C}$ ±1.9 IJΑ Ta = -40 °C to +85 °C ±3.4 *2 × 10 ⁻⁶ $\Delta f/f$ Stability Ta = $0 \, ^{\circ}$ C to +50 $^{\circ}$ C *3 ±3.8 UB ±5.0 *4 Ta = -40 °C to +85 °C Backup Mode Current consumption (1) VDD = 5V1.2 3.4 μΑ

: OFF

VDD = 3V

 $/INT = V_{DD}$

* Refer to application manual for details.



2.1

0.8

^{*2)} Equivalent to 9 seconds of month deviation ¹ Equivalent to 5 seconds of month deviation.

Equivalent to 10 seconds of month deviation. *4) Equivalent to 13 seconds of month deviation.

"QMEMS" EPSON TOYOCOM

In order to meet customer needs in a rapidly advancing digital, broadband and ubiquitous society, we are committed to offering products that are one step ahead of the market and a rank above the rest in quality. To achieve our goals, we follow a "3D (three device) strategy" designed to drive both horizontal and vertical growth. We will to grow our three device categories of "Timing Devices", "Sensing Devices" and "Optical Devices", and expand vertical growth through a combination of products from these categories.

A Quartz MEMS is any high added value quartz device that exploits the characteristics of quartz crystal material but that is produced using MEMS (micro-electro-mechanical system) processing technology.

Market needs are advancing faster than previously imagined toward smaller, more stable crystal products, but we will stay ahead of the curve by rolling out products that exceed market speed and quality requirements. We want to further accelerate the 3D strategy by QMEMS.

Quartz devices have become crucial in the network environment where products are increasingly intended for broadband, ubiquitous applications and where various types of terminals can transfer information almost immediately via LAN and WAN on a global scale. Epson Toyocom Corporation addresses every single aspect within a network environment. The new corporation offers "Digital Convergence" solutions to problems arising with products for consumer use, such as, core network systems and automotive systems.



PROMOTION OF ENVIRONMENTAL MANAGEMENT SYSTEM CONFORMING TO INTERNATIONAL STANDARDS

At Epson Toyocom, all environmental initiatives operate under the Plan-Do-Check-Action(PDCA) cycle designed to achieve continuous improvements. The environmental management system (EMS) operates under the ISO 14001 environmental management standard.

ISO 14000 is an international standard for environmental management that was established by the International Standards Organization in 1996 against the background of growing concern regarding global warming, destruction of the ozone layer, and global deforestation.

All of our major manufacturing and non-manufacturing sites, in Japan and overseas, completed the acquisition of ISO 14001 certification.

WORKING FOR HIGH QUALITY

In order provide high quality and reliable products and services than meet customer needs,

Epson Toyocom made early efforts towards obtaining ISO9000 series certification and has acquired ISO9001 for all business establishments in Japan and abroad. We have also acquired ISO/TS 16949 certification that is requested strongly by major automotive manufacturers as standard.

ISO/TS 16949 is a global standard based on QS-9001, a severe standard corresponding to the requirements from the automobile industry.

Explanation of the mark that are using it for the catalog



▶ Pb free.



► Complies with EU RoHS directive.

About the products without the Pb-free mark.
Contains Pb in products exempted by EU RoHS directive.
(Contains Pb in sealing glass, high melting temperature type solder or other.)



► The products have been designed for high reliability applications such as Automotive.

Notice

- •This material is subject to change without notice.
- Any part of this material may not be reproduced or duplicated in any form or any means without the written permission of Epson Toyocom.
- •The information, applied circuitry, programming, usage, etc., written in this material is intended for reference only. Epson Toyocom does not assume any liability for the occurrence of infringing on any patent or copyright of a third party. This material does not authorize the licensing for any patent or intellectual copyrights.
- •Any product described in this material may contain technology or the subject relating to strategic products under the control of the Foreign Exchange and Foreign Trade Law of Japan and may require an export license from the Ministry of International Trade and Industry or other approval from another government agency.
- •You are requested not to use the products (and any technical information furnished, if any) for the development and/or manufacture of weapon of mass destruction or for other military purposes. You are also requested that you would not make the products available to any third party who may use the products for such prohibited purposes.
- •These products are intended for general use in electronic equipment. When using them in specific applications that require extremely high reliability, such as the applications stated below, you must obtain permission from Epson Toyocom in advance.
- / Space equipment (artificial satellites, rockets, etc.) / Transportation vehicles and related (automobiles, aircraft, trains, vessels, etc.) / Medical instruments to sustain life / Submarine transmitters / Power stations and related / Fire work equipment and security equipment / traffic control equipment / and others requiring equivalent reliability.
- In this new crystal master for Epson Toyocom, product codes and markings will remain as previously identified prior to the merger.

 Due to the on-going strategy of gradual unification of part numbers, please review product codes and markings, as they will change during the course of the coming months.

We apologize for the inconvenience, but we will eventually have a unified part numbering system for Epson Toyocom that will be user friendly.