
# **IDC SMT Coax 1 Position**

00-9178





AVX has developed a unique 50 Ohm SMT Coax Connector based on our industry proven discrete wire Insulation Displacement Connector (IDC) technology. By combining two different sized IDC contacts, we can reliably pierce the center conductor and outside jacket dielectric materials to make electrical connection to the signal wire and braid (ground connection). Designed specifically for RG178 cable, the concept can be applied to other cable sizes.

The connector comes with a pre-attached cap in tape & reel packaging. The coax cable only needs the outer jacket and braid stripped. The cable is then inserted into the connector and the cap can be pressed down via a small press or hand tool. The biggest advantage of this connector is that it is extremely easy to terminate, no soldering, additional stripping processes or crimp tools are needed. The all plastic design is more cost effective than plated screw machine components while providing a VSWR less than 1.2:1 in excess of 700MHz.

#### **APPLICATIONS**

- Reliable & Repeatable termination of RG178 coax cable to a PCB to replace hard solder connections
- Cost effective replacement of standard coax connectors in low frequency applications for RG178 cable
- Standard Microminiature type RF products: GPS, Radio Boards, Meters, RFID and data communications
- Application notes: refer to 201-01-131

#### **FEATURES AND BENEFITS**

- "Gas Tight" IDC termination for long term reliability
- Simple strip, insert and press down termination process
- High temperature endurance testing for 1000 hrs at 125°C
- Industrial operating temperature range for harsh environments

#### **ELECTRICAL**

- Current Rating: 0.5A (Current limit is cable dependent)
- Voltage Rating: 125V
- VSWR less than 1.2:1 in excess of 700MHz

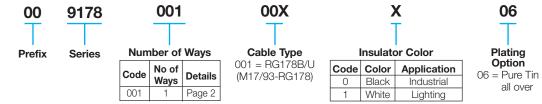
# **ENVIRONMENTAL**

• Operating Temperature: -40°C to +125°C

## **MECHANICAL**

- Insulator Material: Nylon 46: UL94 V-O
- Contact Material: Phosphor Bronze, Tin Plated
- Latching Cap: Single Use
- · Cable retention: 10N in each axis

## **HOW TO ORDER**

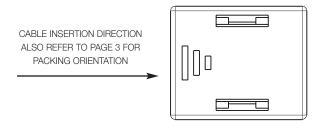


# **IDC SMT Coax 1 Position**

00-9178

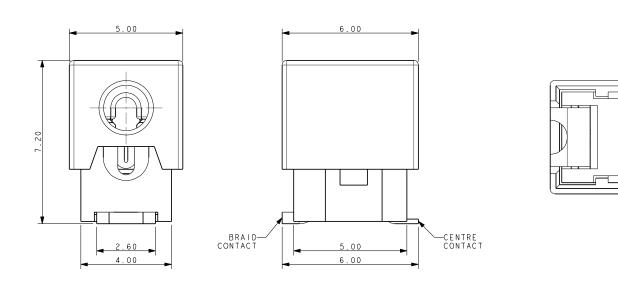


### **CONNECTOR DETAILS - RG178B/U**

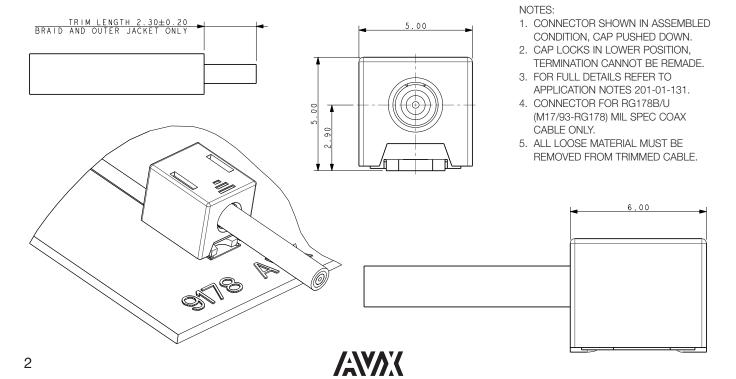


#### **NOTES**

- 1. CONNECTOR FOR RG178B/U (M17/93-RG178) MIL SPEC COAX CABLE. FOR OTHER CABLES REFER TO AVX FOR FURTHER INFORMATION.
- 2. FOR FURTHER DETAILS REFER TO ELCO PRODUCT SPECIFICATION 201-01-130 AND APPLICATION NOTES 201-01-131.
- 3. GENERAL TOLERANCE ±0.20 UNLESS SPECIFIED.
- 4. CONNECTOR SUPPLIED AS SHOWN WITH THE CAP IN THE UP POSITION.

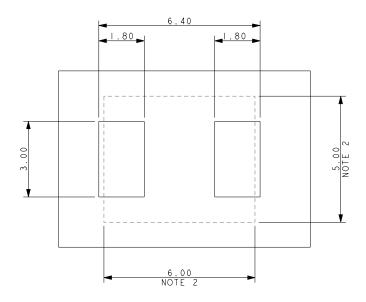


#### WIRED CONNECTOR





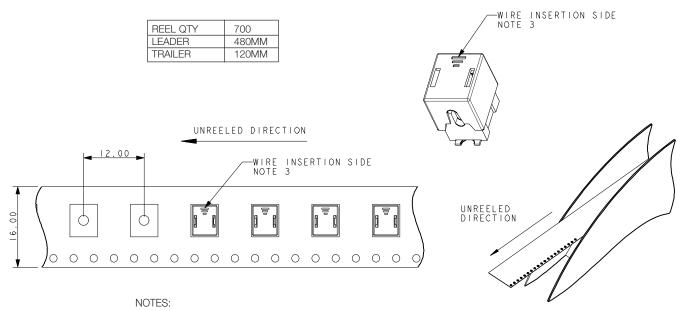
## SUGGESTED PCB LAYOUT



#### NOTES:

- 1. PADS SHOWN FOR CONNECTOR FEET ONLY, OTHER DETAILS WILL DEPEND ON THE CUSTOMERS PCB SPECIFICATION AND PERFORMANCE REQUIREMENTS.
- 2. OUTLINE OF THE CONNECTOR.
- 3. TYPICAL CIRCUIT CONFIGURATION:
  BRAID CONNECTED THROUGH BOARD TO GROUND PLANE.
  CENTER CONDUCTOR TRACK 1.5MM WIDE ON 0.8MM THICK PCB

## **PACKING DETAILS**

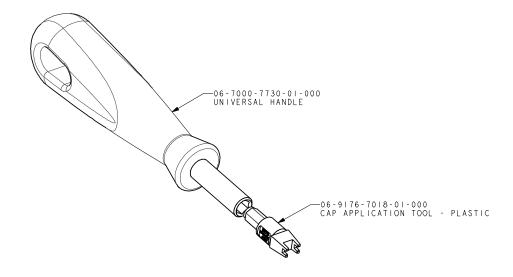


- 1. PACKING IN TAPE AND REEL.
- 2. PIECES PER REEL.
- 3. PARTS TO BE IN THE CORRECT ORIENTATION.





# **HAND ASSEMBLY TOOL**







#### NOTES:

- 1. USE 9176 CAP APPLICATION TOOL 06-9176-7018-01-000.
- 2. DETAILS OF ASSEMBLY PROCEDURE REFER TO APPLICATION NOTES 201-01-131.